



# THANK YOU

Thank you for ordering from www.TeachSundaySchool.com. We strive to offer you top notch Bible teaching tools. Feel free to contact us with any questions a **marykate@teachsundaySchool.com**.

# HOW TO PRINT

If you are having any trouble printing, here are some helpful tips:

1) Adobe Acrobat PDF Reader is the most universal PDF reader and comes standard on most computers. If you are having issues, check to make sure you are using a recent version of Adobe, which is available free online here.

2) If for any reason a page is being cut off, when you push the "print" button and the dialogue box pops up, check the box "fit".

# TERMS OF USE

The material enclosed is copyrighted. You do not have resell rights or giveaway rights to the material provided herein. Only customers that have purchased this material are authorized to view it.

#### Allowed:

You are able to print as many times as you would like for personal, family, or single church/school use. (Please show this to any printer you may take this to in order to prove that you are not infringing on the copyright by printing this file).

If you would like to use this file for multiple schools or churches, please email us at marykate@teachsundayschool.com for information on a bundle purchase price.

#### Not Allowed:

This digital file cannot be given to anyone else. In order to own a digital file, it must be purchased. This file is never to be emailed to anyone else for the purpose of giving it to them or sharing it with them. In order to own a file, it must be purchased.

Do not post this file, or images from this file on a blog, website, or anything like it for the purpose of giving it away or selling it.

Do not change this file in any way.

Do not use all or part of this file for commercial use in any way.

Anything that is not meant for the intended use of this file, which is for personal, family, or single church/school use is not allowed. We are offering this as a digital file for the convenience of our customers. Any abuse of that is not allowed.

If you feel you have obtained an unauthorized copy of this material, please email us at marykate@teachsundayschool. com.

# LEGAL NOTICE

While all attempts have been made to verify information provided in this publication, neither the author nor the publisher assumes any responsibility for errors, omissions or contrary interpretation of the subject matter herein. The publisher wants to stress that the information contained herein may be subject to varying state and / or local laws or regulations. All users are advised to retain competent counsel to determine what state and / or local laws or regulations may apply to the user's particular operation.

The purchaser or reader of this publication assumes responsibility for the use of these materials and information. Adherence to all applicable laws and regulations, federal, state and local, governing professional licensing, operation practices, and all other aspects of operation in the US or any other jurisdiction is the sole responsibility of the purchaser or reader. The publisher and author assume no responsibility or liability whatsoever on the behalf of any purchaser or reader of these materials. Any perceived slights of specific people or organizations is unintentional.

# CONTENTS

Lesson Overview	4
Scripture & Lesson	5
Printable Craft	8
Game	10
Word Search	11
Crossword Puzzle	12
At-A-Glance	13
Parent Handout	14
Quiz	15
Answer Key	16
Certificate of Completion	17



### **LESSON OVERVIEW**

### **BE LOYAL LIKE KING DAVID**

Sunday schools present a lot of lessons on David and Goliath, as told in 1 Samuel 17. However, that story eclipses an even more important part of King David's life—the period of 13 years between when he was anointed as the future king and when it actually came to pass. What patience, strength, and faith David needed as he ran for his life from King Saul and hid in caves. Covering 1 Samuel 16 (the anointing) and 1 Samuel 18 (some of Saul's murder attempts), we watch what appears to be David's moving so far away from his promised kingship that it seems completely impossible.

### How to Use the Lesson Kit:

This kit includes a variety of activities that you can select from to customize your perfect lesson. We suggest beginning with the Scripture Reading & Lesson followed by the Discussion Questions. From there, feel free to mix & match the activities to build your lesson plan based on the time you have alloted and the age level/interests of your kids.



#### WHAT'S INCLUDED:

- Scripture Reading & Lesson
- Discussion Questions
- Printable Craft
- Game
- Wordsearch
- Crossword Puzzle
- Learning Lookups Journaling
- Parent Handout
- Quiz
- Reference Sheet
- Certificate of Completion
- Answer Page



#### MATERIALS LIST:

- Crayons
- Glue sticks
- Scissors
- Two to four decks of playing cards,
- depending on class size (game)
- Two medium-size bowls (game)
- White Cardstock and White Paper
- Laminating supplies or Contact Paper
- Pencils or pens
- Bibles (electronic or hardcopy)
- Printables



### **SCRIPTURE & LESSON**

PASSAGE (NIV): 1 SAMUEL 16 & 18 ABBREVIATED

Read the following excerpts as shown (NIV translation), or read from your chosen Bible translation:



#### 1 SAMUEL 16

'The LORD said to Samuel, "How long will you mourn for Saul, since I have rejected him as king over Israel? Fill your horn with oil and be on your way; I am sending you to Jesse of Bethlehem. I have chosen one of his sons to be king."

Samuel went near to the home of Jesse, who had seven sons. David was the youngest. <sup>7</sup> But the Lord said to Samuel, "Do not consider his appearance or his height, for I have rejected him. The Lord does not look at the things people look at. People look at the outward appearance, but the Lord looks at the heart."

<sup>8</sup> Then Jesse called Abinadab and had him pass in front of Samuel. But Samuel said, "The Lord has not chosen this one either." <sup>9</sup> Jesse then had Shammah pass by, but Samuel said, "Nor has the Lord chosen this one." <sup>10</sup> Jesse had seven of his sons pass before Samuel, but Samuel said to him, "The Lord has not chosen these." 11 So he asked Jesse, "Are these all the sons you have?"

"There is still the youngest," Jesse answered. "He is tending the sheep."

Samuel said, "Send for him; we will not sit down until he arrives."

<sup>12</sup> So he sent for him and had him brought in. He was glowing with health and had a fine appearance and handsome features.

Then the Lord said, "Rise and anoint him; this is the one."

<sup>13</sup> So Samuel took the horn of oil and anointed him in the presence of his brothers, and from that day on the Spirit of the Lord came powerfully upon David.

It was shortly after this that David killed the giant Goliath. He became a hero in Israel, so much so that King Saul had become insanely jealous of David's fame.

#### **1 SAMUEL 18**

<sup>6</sup> When the men were returning home after David had killed the Philistine, the women came out from all the towns of Israel to meet King Saul with singing and dancing, with joyful songs and with timbrels and lyres. <sup>7</sup> As they danced, they sang:

"Saul has slain his thousands, and David his tens of thousands."

#### 1 SAMUEL 18 (continued)

<sup>8</sup> Saul was very angry; this refrain displeased him greatly. "They have credited David with tens of thousands," he thought, "but me with only thousands. What more can he get but the kingdom?" <sup>9</sup> And from that time on Saul kept a close eye on David.

<sup>10</sup> The next day an evil spirit from God came forcefully on Saul. He was prophesying in his house, while David was playing the lyre, as he usually did. Saul had a spear in his hand <sup>11</sup> and he hurled it, saying to himself, "I'll pin David to the wall." But David eluded him twice.

<sup>12</sup> Saul was afraid of David, because the Lord was with David but had departed from Saul.
<sup>13</sup> So he sent David away from him and gave him command over a thousand men, and David led the troops in their campaigns. <sup>14</sup> In everything he did he had great success, because the Lord was with him. <sup>15</sup> When Saul saw how successful he was, he was afraid of him. <sup>16</sup> But all Israel and Judah loved David, because he led them in their campaigns.

<sup>17</sup> Saul said to David, "Here is my older daughter Merab. I will give her to you in marriage; only serve me bravely and fight the battles of the Lord." For Saul said to himself, "I will not raise a hand against him. Let the Philistines do that!"

<sup>18</sup> But David said to Saul, "Who am I, and what is my family or my clan in Israel, that I should become the king's son-in-law?" <sup>19</sup> So when the time came for Merab, Saul's daughter, to be given to David, she was given in marriage to Adriel of Meholah.

<sup>20</sup> Now Saul's daughter Michal was in love with David, and when they told Saul about it, he was pleased. <sup>21</sup> "I will give her to him," he thought, "so that she may be a snare to him and so that the hand of the Philistines may be against him." So Saul said to David, "Now you have a second opportunity to become my son-in-law."

<sup>22</sup> Then Saul ordered his attendants: "Speak to David privately and say, 'Look, the king likes you, and his attendants all love you; now become his son-in-law.""

<sup>23</sup> They repeated these words to David. But David said, "Do you think it is a small matter to become the king's son-in-law? I'm only a poor man and little known."

<sup>24</sup> When Saul's servants told him what David had said, <sup>25</sup> Saul replied, "Say to David, 'The king wants no other price for the bride than a hundred Philistine foreskins, to take revenge on his enemies." Saul's plan was to have David fall by the hands of the Philistines.

<sup>26</sup> When the attendants told David these things, he was pleased to become the king's son-in-law. So before the allotted time elapsed, <sup>27</sup> David took his men with him and went out and killed two hundred Philistines and brought back their foreskins. They counted out the full number to the king so that David might become the king's son-in-law. Then Saul gave him his daughter Michal in marriage.

<sup>28</sup> When Saul realized that the Lord was with David and that his daughter Michal loved David, <sup>29</sup> Saul became still more afraid of him, and he remained his enemy the rest of his days.

### **Questions for Children**

**1.** King Saul was jealous of David. Was does jealous mean? It means someone wishes they were you, or they wish they had something that you have. Have you ever had someone be jealous of you? What happened? Have you ever been jealous of somebody else? Have you ever been with someone who had something you didn't, but that you really wanted? What sort of feelings rose up inside of you?

2. Beware of certain labels you may hear in school or in a social group. As soon as someone says, "She's a snob," or "He's stuck up," beware. Generally, this means that someone has either a talent or a wardrobe or an appearance that others are jealous of. This could be the nicest person in the world, but jealous people will use these terms to describe them. Have you known anybody who's been labeled in this way? Did you believe it automatically or give the person a chance?

**3.** This is a great lesson on not judging by appearances. God didn't. David had seven big brothers who were all handsome, strong, and looked right for the job as king. What were some of David's traits when he was anointed as the future king by Samuel the prophet? *He was the youngest, 17, and he'd been out in the fields tending sheep.* Let's discuss how we can get in the habit of looking past people's appearances into their hearts. *One way is to commit to watching people's actions instead of their looks or gifts.* 

### 66

### **TEACHER'S MIGHTY MESSAGE**

David sure was a surprise to everyone—including Samuel—when God whispered to anoint him king. God had looked beyond David's age and appearance. God knew he had the best heart of all the brothers in the family.

After David defeated Goliath, King Saul became jealous and made David's life miserable. The chapter we read last, 1 Samuel 18, shows the start of what would be a hard time for David that lasted more than a decade. Saul kept trying to kill him, and he had to run and hide for his life.

In the chapters that followed, David ended up hiding in caves and earning his food by policing the farmlands in the wilderness with some of his loyal friends. He had a chance to kill King Saul a couple of times and refused to disrespect the king—who was trying to kill him!

Have you ever had evil done to you but refused to return it with more evil, because you knew it was wrong? If so, your heart is growing to be like David's.

David killed Goliath when he was 17, shortly after Samuel had secretly anointed him as the next king. He likely thought naively. He likely thought that killing Goliath would make King Saul give him his crown, or that King Saul would die shortly.

David did not become king until he was 30. Thirteen years is a long time to wait! Especially while running and hiding. There may have been times when David's heart grew tired, when he wanted to say, "Thanks a LOT, God! This is NOT the same as being a famous and important king!"

But each day, God not only renewed David's strength, but built it. It was during this time that David wrote a lot of the Psalms, passages about his trust in God that are still sung today. When his trials finally ended, he reigned as king of Israel for longer than he had been alive beforehand.

If we want to be like David, we must not lose heart when we go through a tough time. We should remember him, as well as the early leaders for Christ whom he influenced 1,000 years later. James 1 opens with this: Consider it pure joy, my brothers and sisters, whenever you face trials of many kinds, because you know that the testing of your faith produces perseverance.

**9 9** 



# **PRINTABLE CRAFT**



# **MATERIALS**:

- Magnifying Glass Printable Craft (one page)
- White Cardstock and White Paper
- Coloring Utensils
- Scissors
- Glue
- Laminating supplies or Contact Paper



### **PREPARATION:**

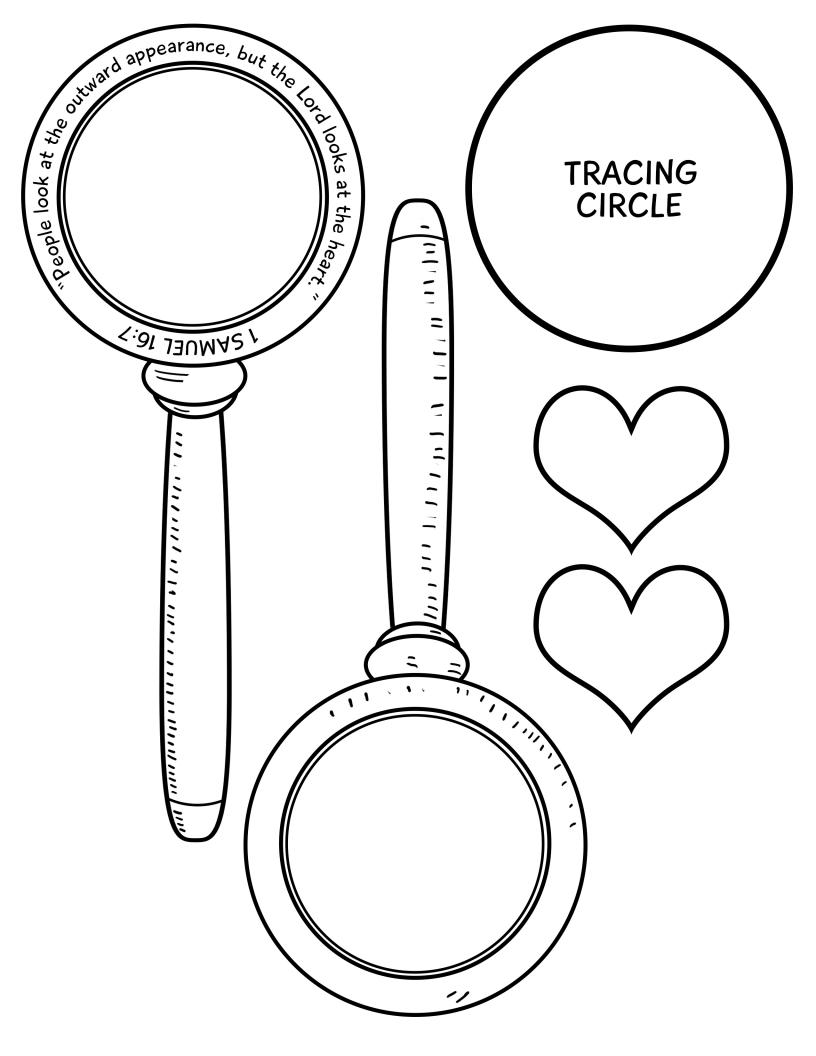
• Print one copy of Printable Magnifying Glass for each student

# **INSTRUCTIONS:**

- 1. Color page as desired
- 2. Carefully cut out magnifying glass, magnifying glass center, hearts, and tracing circle.
- 3. Using tracing circle, cut out two circles of contact paper.
- 4. Glue two hearts to each other, color side facing out.
- 5. Peel backing off one circle of contact paper and center heart on sticky side. Peel backing of other circle of contact paper and place on top of heart, sandwiching heart between two layers
- 6. Glue contact paper circle with heart to inside of magnifying glass front.
- 7. Add glue to magnifying glass back and attach to magnifying glass front, color side facing out. The contact paper circle with heart should now be between the two magnifying glass pieces.



TeachSundaySchool.com





### HOLE IN ONE

As the students work together, they will have a greater understanding of the value of the kind of patience King David had - and ways to implement it.



### MATERIALS:

- Two-to-four decks of playing cards, depending on class size
- Two medium-size bowls



### **INSTRUCTIONS**:

- 1. If possible, divide the class into two even teams.
- 2. Have teams sit in two circles that are at least five feet wide.
- 3. Place a bowl in the middle of each circle.
- 4. Divide the decks of cards so that each student gets at least ten cards.
- 5. When you say "Go!" students will begin to toss their cards, one card at time, into the bowl.
- 6. They may only use one hand to toss the card.
- 7. If the card does not make it in the bowl, it must remain on the floor.
- 8. Once the students run out of cards, the round is over. Play as many rounds as you and your students wish, encouraging them to be patient while learning the correct way to toss the card at the bowl for a win.
- 9. Whichever team has the most cards in their bowl wins the round.

### **Objective:**

Toss the most cards in the bowl.

#### Introduction:

King David had patience, believing in God's promises in spite of incredible odds against them coming to pass. If we want to be like David, we need to develop some patience. This game will help.

### **Conclusion:**

This game is a bit like our real lives. Our trying to hit the bowl is like when we believe God has good things in mind for us. We may feel God has promised us leadership, success at a sport or instrument, or something else good for his glory. However, those first steps to move toward them are not easy! We may see no evidence of that coming success. We may see others leaping ahead of us in their abilities.

God always keeps his promises. If you are looking to follow his will like David, you can be sure God will bless those efforts - eventually showing the evidence of them!



**Instructions:** Jesus was a direct descendant of King David's bloodline. Here are the names of their common line of ancestors. These names represent 14 generations and 1,000 years-- from David's father back to Abraham, the founder of Israel. Find their names in the puzzle below.

Α	A	В	R	А	Н	А	М	М	E	N	I
	7.	D		7.	••	/			-		.
M	V	0	В	Е	D	0	Ρ	Z	W	В	S
м	J	Е	S	S	Е	S	J	S	J	0	A
1	F	D	т	В	Ρ	Ρ	A	U	V	А	А
N	F	В	Х	Н	Е	Q	Ρ	L	D	Z	С
A	Z	V	L	Е	R	D	L	А	М	А	к
D	А	Z	Х	Z	Е	С	S	R	Ρ	Ο	н
A	G	Х	S	R	Z	W	Ν	Ν	0	Е	N
В	Z	Z	W	0	W	Ι	В	I	М	L	S
В	Ι	V	А	М	М	K	Q	Н	А	V	z
F	A	С	L	D	J	А	С	0	В	W	N
L	Ν	0	А	Ν	А	Н	S	Н	0	Ν	L

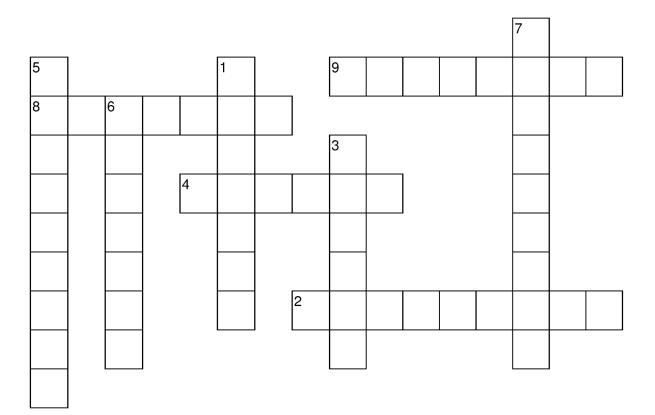
#### Words to Find:

JESSE	SALMON	ADMIN	PEREZ
OBED	NAHSHON	ARNI	JUDAH
BOAZ	AMMINADAB	HEZROM	JACOB
ISAAC	ABRAHAM		





### Instructions: Use your At-A-Glance sheet, All About King David, to fill in the answers to the crossword below.



#### Across

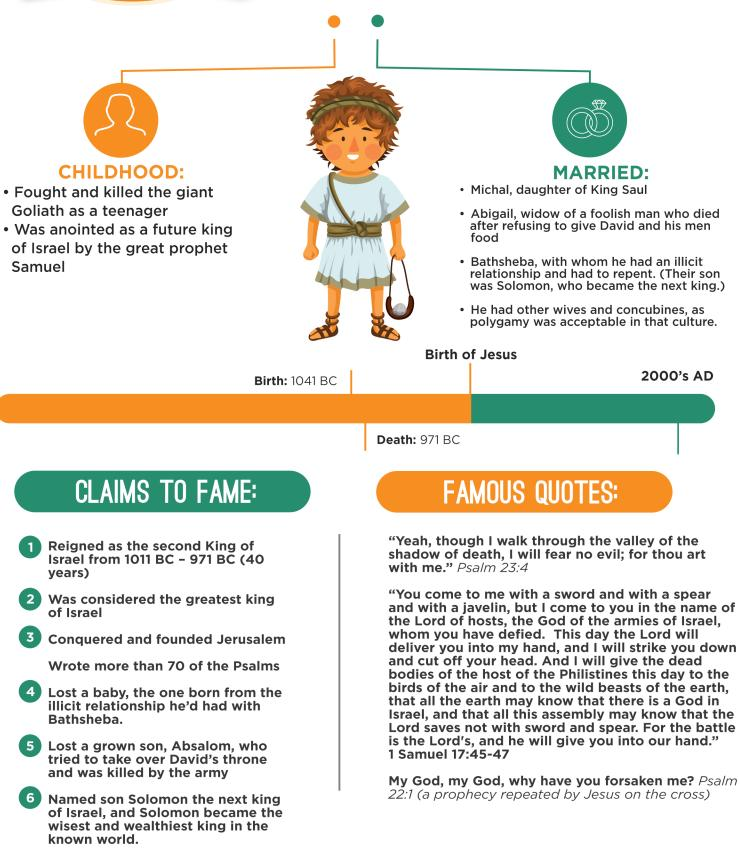
- 2. Approximate age of David when he killed Goliath
- 4. Name of the daughter of King Saul, whom David married
- 8. Name of David's grown son who tried to take over his throne
- 9. The type of writing David did with Psalm 22, which means to speak of an important future event

#### Down

- 1. Name of the giant David killed at age 17
- 3. Name of the prophet who anointed David the next king
- 5. Name of David's wife who gave birth to the next king
- 6. Name of David's son who became the next king
- 7. David conquered and founded this famous city, now a well-known Israeli metropolis



### AT A GLANCE: ALL ABOUT KING DAVID





### PARENT HANDOUT



Scriptures to Read: 1 Samuel 16 & 18

### This Week We Learned About ...

Sunday schools present a lot of lessons on David and Goliath, as told in 1 Samuel 17. However, that story eclipses an even more important part of King David's life—the period of 13 years between when he was anointed as the future king and when it actually came to pass. What patience, strength, and faith David needed as he ran for his life from King Saul and hid in caves. Covering 1 Samuel 16 (the anointing) and 1 Samuel 18 (some of Saul's murder attempts), we watch what appears to be David's moving so far away from his promised kingship that it seems completely impossible.

If we want to be like David, we must learn patience while waiting for God's promises to come to pass.

#### Questions for Kids:

- 1. Who was king before David? **A. Saul**
- 2. Which of Saul's daughters did David marry? *A. Michal*
- 3. What instrument would David play for Saul? *A. Lyre*

#### Dinner Table Discussion:

David needed a lot of faith and patience while he was in exile, because Saul wanted to kill him. Can you think of a time when you needed faith and patience? What were you waiting for? What was the result?

David became a great king later in life. His waiting paid off! What are some things you are waiting or being patient for now? What do you hope the result will be?

#### Scripture Notes (tuck in lunchboxes, tape to mirrors, etc.):



Therefore I tell you whatever you have asked for in prayer, believe that you have received it, and it will be yours. Mark 11:24



Be strong and courageous. Do not be afraid or terrified because of them, for the LORD your God goes with you; he will never leave nor forsake you. **Deuteronomy 31:6** 



You will keep in perfect peace those whose mind are steadfast, because they trust in you. Isaiah 26:3



**Instructions:** Write out the scripture, then answer the journal question below. Find the answers to the mini-puzzles, and then draw the picture, answering the question.

Write out the following Bible verse: 1 Samuel 16:7

Name some habits you can adopt that will help you look at people's actions and attitudes, rather than their appearance.

**Fill in the squares:** Finish the opening line King David's most famous Psalm by filling in the missing words.

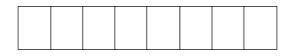
The LORD is my shepherd, I lack nothing.

He makes me lie down in \_\_\_\_\_ ,


Psalm 23: 1-2

Decode the secret words: The name of David's son who was named to be the next King of Israel:

### DOONLOSM




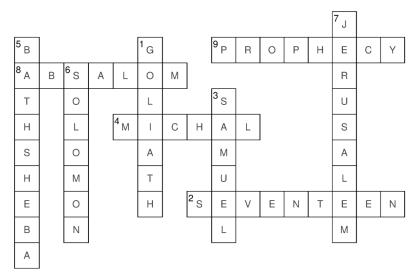
Draw yourself with King David. If you could ask him any question, what would it be?





### **ANSWER KEY**





#### Teacher's QUIZ ANSWERS in order:

GREEN PASTURES, QUIET WATERS
 SOLOMON

